





Teaching Strategies inside

Adapted Art

Inspire the artist in every student.

As you support creativity, we support you.

Students with disabilities not only can excel in the arts, they can build self-esteem and confidence that extends to everything they do. At School Specialty, we help educators provide that growth opportunity to all. We've curated a wide range of adapted art education products, expert tips, and classroom-ready art lesson plans designed so teachers can include every student with confidence. Use these pages as a starting point, then discover even more at **Select.SchoolSpecialty.com/adapted-art**



were a commence and the commence of the commen

Table of Contents

Paint	4
Brushes & Accessories	6
Drawing & Accessories	8
Art Paper, Boards, 3D Construction	12
Cutting & Adhesives	14
Sculpture & Ceramics	16
Printmaking	17
Furniture & Accessories	18
Resources	20

were and the commences of the commences

You'll find adapted art Teaching Strategy tips throughout this book. For more, scan this code:



Paint



Teaching Strategy: Some students can become overwhelmed by too many choices and "get stuck," potentially even shutting down and not working at all. This set lets you easily provide only a few colors to minimize that stress. Assign colors, or invite the student to participate in the selection.

Faber-Castell® Watercolor Connector Paint Box, Set of 24 Item #2092454







Crayola[®] Jumbo Washable Watercolors, 4 Colors Item #008683





School Smart[®] Washable Finger Paints, Assorted Colors, Set of 6 Item #<u>2002434</u>



Do-A-Dot Art™ Markers Reg, Set of 6 Item #<u>419455</u>



Crayola[®] No Drip Paint Brush Pen, Set of 5 Item #<u>1280533</u>



Kwik Stix™ Solid Tempera Paints, Original Size, Assorted Colors, Set of 6 Item #<u>1546619</u>



Do-A-Dot Art™ Dabbers Assorted Colors, Set of 25 Item #<u>1540318</u>



Playcolor[®] Solid Tempera Sticks Fluorescent Standard, Set of 6 Item #<u>1466235</u>

Brushes & Accessories

and all the second of the seco

Teaching Strategy: Students who struggle physically to control paint, or whose perfectionism leads to frustration, can enjoy art products whose "lines" can then be turned into more painterly effects. Students "draw" their images, then use Aqua-Flo® brushes to soften and make it look more like paint.

and the second and the second second

Royal & Langnickel[®] Aqua-Flo™ Watercolor Brushes, Set of 3 Item #<u>402428</u>




Ready2Learn™ Textured Stampers, Set of 6 Item #<u>408851</u>



Creativity Street[®] No-Spill Round Paint Cups, Pack of 10 Item #430001





Ready2Learn[™] Textured Art Tools, Set of 4 Item #<u>2103455</u>



Ready2Learn™ Palm Dough Rollers, Set of 3 Item #<u>1433369</u>





School Smart[®] Chubby Plastic Brushes, Set of 10 Item #<u>085683</u>



Royal & Langnickel[®] Big Kid's Choice™ Dippers Nylon Brush, Set of 3 Item #<u>1440167</u>



Ready2Learn™ Easy-Grip Paint Brushes Item #1577775



Royal & Langnickel[®] Big Kid's Choice™ Brushes, Round Type, Short Handle, Set of 6 Item #401163



Creativity Street[®] Foam Paint Brush Set, Pack of 40 Item #<u>085642</u>



Creativity Street[®] No-Mess ShapeFoam Paint Rollers, Pack of 4 Item #<u>085648</u>



Creativity Street[®] Beginner Brushes Knob Handle, Pack of 4 Item #<u>1577676</u>

Drawing & Accessories

Teaching Strategy: A slant board can meet a variety of needs. It can bring the work surface closer to the student's sight line and within easier reach. Paint drips can be more controlled. Fatigue is also reduced and proper wrist position encouraged, helping to build fine motor skills.

Abilitations[®] SlantScript™ BigBoard Item #<u>026258</u>



Roylco[®] Optical Illusion Rubbing Plates, Set of 6 Item #217608





 $\begin{array}{c} \textbf{Prang}^{\texttt{@}} \ \textbf{Large Triangular Colored Pencils, Set of 12} \\ \textbf{Item } \# \underline{1440814} \end{array}$

Faber-Castell[®] Gel Sticks, Set of 12 Item #<u>1438853</u>





Mr. Sketch[®] Scented Stix, Set of 10 Item #<u>059424</u>

Jack Richeson™ Op Art Rubbing Plate, Set of 6 Item #410874



Mr. Sketch[®] Scented Gel Twist Crayons, Set of 12 Item #<u>1545669</u>

Porta-Trace LED Light Panel, 12 x 17 Inches Item #<u>1398523</u>



Faber-Castell[®] Jumbo Beeswax Crayons, Set of 24 Item #<u>1438850</u>



Crayola[®] Color Sticks, Set of 12 Item #<u>1290582</u>

Drawing & Accessories



Faber Castell[®] Grip Watercolor EcoPencils, Set of 12 Item #<u>1438843</u>



Eazyhold Therapist Pack Item #<u>2092998</u>






Crayola® Tripod Grip Markers, Set of 8 Item #2002598



0 0






Baumgartens[®] Twist'n Write Pencils, Pack of 4 Item #<u>089122</u>



Pencil Grip 3-Step Training Kit, Set of 3 Item #1492723



Art Paper, Boards, 3D Construction



Teaching Strategy: Wikki Stix[®] are ideal for numerous art uses, including tracing. Direct students to take a Wikki Stix, create a line design, and stick it to paper. Students use art tools to trace around the shape they created, then lift off and repeat. Teachers can also prepare multiple shapes in advance to promote independent student engagement.

Here energenergenerge

Wikki Stix[®] Neon Colors Set of 48 Item #201239



Creativity Street[®] Colossal Stems, Set of 24 Item #<u>1367890</u> Wikki Stix[®] Classroom Set of 600 Item #<u>246432</u>







Cutting & Adhesives

Maped[®] Spring Assist Scissors 5", Set of 12 Item #<u>1359308</u>

> **Teaching Strategy:** To see whether students can manage a regular scissors, position their hand over the scissors. From behind their hand, gently squeeze the scissors to demonstrate the "open/close" motion. If students cannot independently make this move, check out our teaching strategy on choosing the best cutting tool for them.




PETA Self Opening Scissor, 5", Left-Handed, Green Item #1487813



PETA Self Opening Scissor, 5", Right-Handed, Blue Item #<u>1487814</u>



Pacon[®] Colored Paper Tape Rolls, Pack of 10 Item #006390



Marvy[®] Corru-Gator Plastic Paper Crimper, Wave Pattern Item #408863



Marvy[®] Clever Lever Star Punch Item #<u>407222</u>



PETA Mini Easi-Grip® Scissors, Stainless

Steel Blade, Maroon/Red Item #<u>1487815</u>



PETA Easi-Grip[®] Kids Scissor, 7 in, Right-Handed, Blue Item #<u>1487809</u>



PETA Easi-Grip[®] Kids Scissor, 7 in, Left-Handed, Green Item #<u>1487810</u>



PETA Push Down Table Top Adapted Scissors, 5", Green/Blue Item #<u>1487812</u>



PETA Push Down Adapted Scissor, 5", Blue Item #<u>1487811</u>



Fiskars[®] XL Lever Punch, Circle, 2" Item #<u>1468353</u>



School Smart[®] Loop Scissors Item #<u>084838</u>



Prang[®] Liquid Roll-On Glue, Green and Dries Clear Item #204983



Elmer's® Washable School Glue Stick, Disappearing Purple Item #<u>023136</u>



Elmer's[®] Scented Glue Sticks, Pack of 6 Item #<u>2132414</u>

Sculpture & Ceramics



Sax[®] Paper Clay Item #<u>410706</u>



School Smart[®] Wooden Clay Stamp, Set, Set of 4 Item #<u>074942</u>



Jack Richeson™ Neatness Mat, Set of 5 Item #1494506



Creativity Street[®] Clay Cutters, Set of 20 Item #<u>1400392</u>



Teaching Strategy: Model Magic[™] makes great hand grips for students with fine motor issues. Take about half of a 1 ounce bag and wrap it into a ring around a marker, crayon, or paintbrush where the student would hold onto it. Have the student gently grasp the Model Magic, then let it harden into a customized hand grip.

Crayola[®] Model Magic[®] Deluxe Variety Pack/14 Item #<u>1382233</u>



Creativity Street® Rolling Pin Patterened, Pack of 4 Item #<u>085814</u>



Crayola[®] Modeling Dough, 3 Pound Pail, Green, Each Item #1006285



Crayola[®] Model Magic[®] White Classpack[®] of 75 Item #<u>404531</u>

Printmaking



Teaching Strategy: This pull-type alternative blade puts the free hand safely behind the cutting action. Its blade can also be positioned sideways, enabling students with a different range of arm motion to create art similarly to their peers. While bench clips may need to be modified for the different cutting direction, the expected variety of blade shapes is available, making this safer system a feasible choice for all students.

Speedball[®] LinoZip Assortment No. 37 Item #<u>380966</u>



Speedball[®] Speedy-Carve™ Blocks, 4 x 6 Inches Item #<u>1539725</u>



Sax[®] Gyotaku Fish Print Models Game Fish Set of 5 Item #<u>410588</u>



Ready2Learn™ Paint and Clay Mushroom Stampers, Set of 4 Item #<u>1577777</u>



Speedball[®] Gel Printing Plate, 5 x 5 Inches Item #<u>1575491</u>



Ready2Learn™ Soft-Grip Pattern Stampers, Set of 4 Item #<u>1577776</u>



Ready2Learn™ Jumbo Circular Washable Stamp Pads, Set of 10 Item #<u>408848</u>



Ready2Learn™ Animal pattern rocker stampers, Set of 4 Item #2002143



Inovart™ Presto Foam Printing Plates Asst, Set of 304 Item #411112

Furniture & Accessories





Art Easei Item #<u>411288</u>



Gymnic Movin Sit Inflatable Wedge Seat, Blue Item #009995 - 10 Inches Item #008266 - 15 Inches

Abilitations[®] Balance Cushion, Green Item #<u>2024602</u>







Abilitations[®] Vinyl Weighted Lap Pad, Blue Item #<u>1595710</u>



American Easel Triangular Table Top Easel, Wood Natural Item #<u>423323</u>



AlertDesk™ Stand Up and Wheelchair Accessible Desk Item #<u>1577483</u>



Classroom Select[®] NeoRok[®] Adjustable Height Motion Stool, Rubber Seat Item #<u>5000845</u>

Resources & Accessories



Roylco[®] Light Cube, 16" Item #<u>1489664</u>

Time Timer[®]


Plus 60 Minute,

Timer, Black

Item #1467473



John Wiley Child Art Therapy Book & DVD Item #<u>408216</u>



Reaching the Child w/ Autism Through Art Book Item #1407805



une and a second and a second and a second a sec

Teaching Strategy: Many students with special needs struggle with time concepts and management. The Time Timer provides an added visual cue to show elapsed time and time remaining, plus an optional soft alarm when the time is up. It's a portable tool to help support on-task behaviors and transitions.

and the second and the second second



Roylco[®] Light Cube - Accessory Kit Item #<u>1489665</u>



Califone[®] Hearing Safe Hearing Protector Item #<u>1301880</u>



Abilitations[®] Round Sensory Floor Tiles, Set of 4 Item #2104601

Envision even more.

To find powerful Teaching Strategies for adapted art, scan this code:

