

**Four Leg Chair** 

1100 Series Early Childhood

# Classroom Furniture

**Environments that Inspire Learning** 









## Features

Nylon Glide and

Matching Frame

- Ergonomically designed, one-piece, injection-molded, polypropylene shell with leather grain surface
- Waterfall edge promotes good circulation and relieves pressure points
- Design promotes correct seating posture. V-Back in chair provides ventilation for hips and spinal relief.

#### Frame:

Ball Glide and Matching Frame

- Legs are 11/8", 18-gauge tubular steel
- Brackets are constructed of 13-gauge formed steel
- Nickel-plated chrome, matching powdercoat or black powdercoat finishes assure long-lasting durability.

Nvlon Glide and

Chrome Frame

- · Seat is attached to the frame on the underside of the seat with six concealed steel rivets. No exposed hardware on the surface to prevent tearing or snagging of clothes
- Chairs stack 10 to 12 high



## Specifications

Model	Shell Size	Seat Height	Chair Height	Seat Width	Seat Depth	Frame Width	Frame Depth
16" 4-Leg Chair	Medium	16"	28"	12"	12"	16"	17.25"
14" 4-Leg Chair	Small	14"	23.5"	10.5"	9.5"	14.5"	17"
12" 4-Leg Chair	Small	12"	21.75"	9.5"	9.5"	14.5"	16.25"
10" 4-Leg Chair	Small	10"	19"	9.5"	9.5"	14"	14.5"
8" 4-Leg Chair	Small	8"	17"	9.5"	9.5"	13.5"	14"

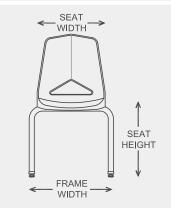
## Features

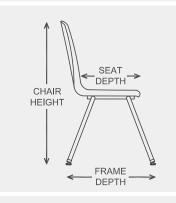


Secure Frame Attachment



Available with Matching Color Frame












## Frame Colors



## **Glide Options**













