

Exclusively from School Specialty®

Contemporary Series

Environments that Inspire Learning





Early Childhood Four Leg Chair



Features

Seat:

- Ergonomically designed, one-piece, injection-molded, polypropylene shell with even color and subtle texture
- Waterfall edge promotes good circulation and relieves pressure points
- 15 contoured ribs provide greater flexibility at the upper back while supporting the lower back
- Provides side to side flexibility to adjust to a variety of body profiles
- Available in 5 seat heights

- Convenient handhold in the upper back for easy carrying
- Unique molded indentations on both sides of the chair back prevent shifting or leaning when stacked


Frame:

- Legs are 11/8", 18-gauge tubular steel
- Available with nickel-plated chrome, black powdercoat or matching color powdercoat finishes
- Choose from nylon, steel, felt, rubber or matching colored ball glides



Specifications

Model	Shell Size	Seat Height	Chair Height	Seat Width	Seat Depth	Frame Width	Frame Depth
16" 4-Leg Chair	Medium	16"	27.5"	13"	13.5"	15.25"	18.75"
14" 4-Leg Chair	Small	14"	24.25"	11.5"	12"	13.75"	18"
12" 4-Leg Chair	Small	12"	22.25"	11.5"	12"	13.75"	16.25"
10" 4-Leg Chair	Small	10"	20.25"	11.5"	12"	13.75"	14.75"
8" 4-Leg Chair	Small	8"	18.5"	11.5"	12"	13.75"	12.5"



Royal Red Green Yellow Beige Black* Gray* Navy Burgundy* Hunter Blue **Only available with chrome or black frames.



Beige

Yellow



Royal

Blue

Red

Green


Chrome Black



Convenient Handle Makes Rearranging Classroom Seating Easier



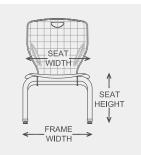
Seat Includes 15 Contoured Ribs to Provide Flexibility And Added Strength

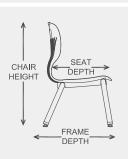


Secure Frame Attachment



Available Matching Color Frame







tile and carpeted surfaces.

Optional Glide Caps

Rubber

Rubber

Nylon